
RESEARCH



Mixed-sex clusters on grass blades: breeding strategy of the ornate dog tick, *Dermacentor reticulatus*

Dagmara Wężyk¹, Wiktoria Romanek¹, Wiktoria Małaszewicz¹, Jerzy M. Behnke² and Anna Bajer^{1*}

Abstract

Background The ornate dog tick *Dermacentor reticulatus* is second only to the hard tick *lxodes ricinus* in terms of importance as a vector of infectious organisms, especially of *Babesia canis*, the agent of canine babesiosis. Both the geographical range and local densities of *D. reticulatus* are steadily increasing in many regions of Europe. In the present study, we tested the hypothesis that *D. reticulatus* possesses an efficient breeding strategy that allows for a rapid increase in tick numbers and densities through the formation of mixed-sex clusters/aggregations while questing in the environment.

Methods An observational study was carried out in the spring of 2023, at three sites in two regions in Central and North-Eastern Poland, both characterised by high tick densities. At each site, a 400-m-long transect was inspected for questing ticks. All noted ticks were collected, and tick numbers and sexes per stem were recorded. Differences in tick distribution by site and sex were analysed statistically.

Results A total of 371 *D. reticulatus* (219 females, 152 males) ticks were collected from 270 grass stems over a combined 1200 m of transect. The majority of grass stems (74.4%) were occupied by just a single individual, with two-tick clusters the second most common category. The maximum number of *D. reticulatus* individuals observed on a single grass stem was six.

Mixed-sex clusters were significantly more common than single-sex clusters at all three sites. With study sites combined, mixed-sex clusters accounted for 17.4% (95% confidence limit [95% CL] 13.9–21.6%) of observations, while for multiple males and multiple females, the values were 2.6% (95% CL: 1.4–4.7%) and 5.6% (95% CL: 3.7–8.3%), respectively.

Conclusions Mixed-sex clusters of *D. reticulatus* ticks were significantly more common than single-sex clusters, which we hypothesise reflects an efficient, likely pheromone-mediated breeding strategy of this expansive tick species.

Keywords Behaviour, Ticks, Dermacentor reticulatus, Aggregations, Assembly, Single-sex clusters, Mixed-sex clusters

*Correspondence:

Anna Bajer

a.bajer2@uw.edu.pl

 ¹ Department of Eco-Epidemiology of Parasitic Diseases, Institute of Developmental Biology and Biomedical Sciences, Faculty of Biology, University of Warsaw, Miecznikowa 1, 02-096 Warsaw, Poland
 ² School of Life Sciences, University of Nottingham, University Park, Nottingham NG7 2RD, UK

Background

Ticks and tick-borne diseases pose an increasing threat to human and animal health worldwide. Consequently, interest in the role of ticks as vectors and their competence for transmitting multiple pathogens is increasing. Many aspects of the biology of the main tick vectors are understood in some detail [1-4], although tick behaviour has been less well studied. Authors of recent studies



© The Author(s) 2024. **Open Access** This article is licensed under a Creative Commons Attribution 4.0 International License, which permits use, sharing, adaptation, distribution and reproduction in any medium or format, as long as you give appropriate credit to the original author(s) and the source, provide a link to the Creative Commons licence, and indicate if changes were made. The images or other third party material in this article are included in the article's Creative Commons licence, unless indicated otherwise in a credit line to the material. If material is not included in the article's Creative Commons licence and your intended use is not permitted by statutory regulation or exceeds the permitted use, you will need to obtain permission directly from the copyright holder. To view a copy of this licence, visit http://creativecommons.org/licenses/by/4.0/. The Creative Commons Public Domain Dedication waiver (http://creativecommons.org/publicdomain/zero/1.0/) applies to the data made available in this article, unless otherwise stated in a credit line to the data.

have reported a range of different activities of ticks under laboratory conditions [5] and identified significant differences in activity between ticks infected and uninfected with *Rickettsia* spp. [6]. However, tick behaviour under natural conditions is less well known [7, 8].

The ornate dog tick Dermacentor reticulatus is second only to the hard tick Ixodes ricinus in terms of importance as a vector of infectious organisms, including Babesia canis (a causative agent of canine babesiosis), tick-borne encephalitis virus (TBEV) and Rickettsia raoulti [9–12]. The geographical range of *D. reticulatus* is expanding in many regions of Europe [13–16], and its territorial expansion is accompanied by the emergence and spread of canine babesiosis in regions where previously dogs had been free of this disease [17-19]. Interestingly, in some areas where these two tick species occur sympatrically, D. reticulatus infestation on dogs and livestock is much more intense than infestation with I. ricinus, and mean tick density of *D. reticulatus* can be up to sevenfold higher than that of I. ricinus [20]. In a recent study, an extremely high population size of adult questing D. reticulatus was recorded in South-Eastern Poland, exceeding 344±57.8 ticks per 100 m² [21, 22]. Taking into account the ability of *D. reticulatus* ticks to expand their region of endemicity as well as to reach very high densities and infestation parameters, we hypothesised that D. reticulatus has to possess an extremely efficient breeding strategy to enable the observed rapid increase in tick numbers and densities.

Dermacentor reticulatus belongs to the Metastriata group of ixodid ticks that includes species of genera Dermacentor, Amblyomma and Rhipicephalus. This group of ticks invariably attain sexual maturity and mate solely on their hosts [1, 2, 23]. In contrast, I. ricinus, which belongs to the Prostriata group of ticks, can copulate also in the absence of a host. Following adult ecdysis, the germinal cells of metastriate male ticks become arrested as late prophase primary spermatocytes. Development proceeds only when the males find a host, usually 1 day after the adult male ticks attach to a host [2]. In our previous study, we observed that the body shape of *D. reticulatus* males collected from hosts changed despite little change in weight [20]. We found that these foraging males were filled with sperm containing mature spermatocytes, in contrast to questing males collected from vegetation, in which only primary spermatocytes were identified (Mierzejewska and Bębas, unpublished).

We hypothesised that for optimisation of their breeding strategy, males should accompany questing females in order to increase their chances of attachment to the same host individual, thereby enabling a blood meal for females and an opportunity for males to mature and copulate with engorged females. Thus, off-host mixed-sex clusters of two or more ticks should be more prevalent than single-sex assemblages.

Methods

To test our hypothesis, we carried out an observational study in the spring of 2023, at three sites in two regions of Poland: two sites in Central Poland, both characterised by high tick densities (Kury and Siekierki-Warsaw in Mazovia (Masovia) Province and one site in North-Eastern Poland (Urwitałt in the Masurian [Mazury] Lake District) (Fig. 1). The study was conducted between 14 April and 5 May 2023, during the spring peak of D. reticulatus tick activity [17], when adults can be spotted easily on the tops of grass blades (Fig. 1). Each of four independent researcher(s) (AB, DW, WM, WR) walked along a 400-m-long transect at one of the three sites (traversing grassy areas in the 2 rural sites [Kury and Urwitalt] and 1 urban site [Siekierki-Warsaw]) looking for questing ticks on the tops of grass blades. The width of the transect was limited by the eyesight range of the observers/collectors. All noted ticks were collected, and tick numbers and sexes per stem were recorded.

Statistical analysis

Data recorded from each of the three study sites included the number of individual grass stems with just a single male tick, with a single female, with multiple males, with multiple females or with mixed sexes. For these five data subsets, the number of records was converted to a percentage of the total observations from each site, and the percentages are given with 95% CLs (confidence limits) in the text and 95% CIs (95% confidence intervals) on figures; these percentages were calculated in bespoke software (see following paragraph) based on the tables of Rohlf and Sokal [24].

Data were analysed using maximum likelihood techniques based on log-linear analysis of contingency tables in the software package IBM SPSS (version 28; SPSS IBM Corp., Armonk, NY, USA). This approach is based on categorical values of factors of interest, which are used not only to fit hierarchical log-linear models to multidimensional cross-tabulations using an iterative proportionalfitting algorithm but also to detect associations between factors. We fitted a model with the following explanatory factors: site (3 levels, corresponding to Kury, Siekierki and Urwitałt); a single male tick (2 levels, present or absent); a single female tick (2 levels, present or absent); > 1 male tick but no females (2 levels, present or absent); > 1 female tick but no males (2 levels, present or absent); and mixed sexes (2 levels, present or absent). By employing the backward selection procedure in SPSS, we simplified each model until only significant terms remained. For each level of analysis in turn, beginning with the most

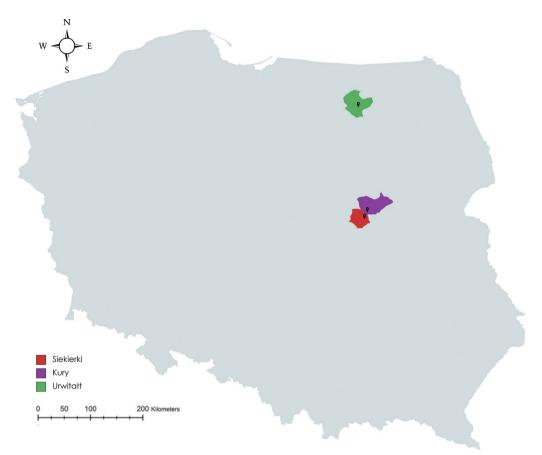


Fig. 1 Map of Poland showing tick sighting locations

complex model that involved all possible main effects and interactions, those combinations that did not contribute significantly to explaining variation in the data were eliminated in a stepwise fashion, beginning with the highest level interaction (backward selection procedure). A minimum sufficient model (MSM; Table 2) was then obtained, for which the likelihood ratio of Chi-square (χ^2) was not significant, indicating that the model was sufficient in explaining the data. The importance of each term in the final model was assessed by the probability that its exclusion would alter the model significantly, and these values are given in the text, assessed by a likelihood ratio test between models with and without each term of interest.

Results

A total of 371 *D. reticulatus* ticks (219 females, 152 males) were collected from 270 grass stems in the combined 1200-m-long transect. Additionally, 10 *I. ricinus* (7 females, 3 males) were found accompanying *D. reticulatus* ticks on stems (not analysed further). Individual plants with four, seven and 11 ticks spread over several stems were also observed (Fig. 2a–h).

The distribution of the number of *D. reticulatus* per grass stem is shown in Fig. 3a. The majority of grass stems were occupied by just a single individual tick (201/270,74.4%), followed in frequency by two-tick clusters (the second most common category) (Fig. 3a; Table 1). Up to six *D. reticulatus* individuals were noted on one particular grass stem (Figs. 2, 3a).

Analysis of the five possible combinations of tick occupancy on grass stems (single male, single female, ≥ 2 females, ≥ 2 males, ≥ 2 ticks of different sexes) revealed that there was no site effect for any of the 5 combinations (Fig. 3b): for site × single male, $\chi^2_2=2.06$, P=0.36; site × single female, $\chi^2_2=<0.001$, P>0.99; site × multiple males, $\chi^2_2=4.42$, P=0.110; site × multiple females, $\chi^2_2=3.45$, P=0.178; site × mixed sexes, $\chi^2_2=0.061$, P=0.74). The site effect in the minimum sufficient model (MSM) (Table 2) arose because while the number of observations from Kury and Siekierki was 100 in each case, only 70 observations were recorded from Urwitałt

However, there were significant differences between each of the 10 possible two-way comparisons of the five combinations of tick occupancy on grass stems (Table 2). The percentages for each combination by site are shown



Fig. 2 Clusters of adult questing *Dermacentor reticulatus* ticks on grass stems. **a** Two females, **b** 2 males, **c** 1 male and 2 females, **d** 1 female and 2 males, **e**, **f** 1 male and 1 female, **g** 4 males and 1 female, **h** 1 plant with 8 ticks on stems

in Fig. 3b where it can be seen how similar the pattern was at all three sites.

While occupancy by a single tick accounted for most observations, cases of occupancy by a single female were more frequently observed compared to cases of occupancy by a single male (Fig. 3b). Multiple occupancy was less frequently recorded than single occupancy, and mixed-sex clusters were significantly more common than single-sex clusters (Fig. 3b; see also Table 2 for statistical analysis).

When data on study sites were combined, mixed-sex clusters accounted for 17.4% (95% CL:13.86–21.57%) of observations, while for multiple male-only and multiple female-only clusters, the values were 2.6% (95% CL:1.39–4.73%) and 5.6% (95% CL:3.65–8.33%), respectively.

Discussion

The key finding of our observational study is that mixedsex clusters of *D. reticulatus* occur on grass stems more frequently than single-sex clusters, with the likely result of the simultaneous transfer of ticks of both sexes to a potential host following contact of the latter with the grass stem. Given that mating in this species occurs only after infestation of a new host, this finding can be interpreted as reflecting an important component of a successful breeding strategy of *D. reticulatus* ticks. Moreover, it suggests the involvement of off-host arrestment (assembly) pheromones (causing the cessation of tick kinetic activity, leading to clusters of individuals in their natural environment [3]) that partially resemble sex pheromones in terms of their function (i.e. attractiveness to the opposite sex [3]).

As a breeding strategy, the more frequent occurrence of mixed-sex clusters on grass stems depends on a combination of two behavioural features: formation of offhost clusters and recognition of tick sex that requires an exchange of information between tick individuals. By definition, sex pheromones are semiochemicals emitted by individuals of one sex that mediate the sexual behaviour of the opposite sex [3]. The first tick sex pheromone (2,6-dichlorophenol) was discovered in the lone star tick Amblyomma americanum over 50 years ago [25], but to the best of our knowledge, the pheromones that induce sex-related clustering of ticks off-host have not yet been identified. Nevertheless, in recent years, an impressive amount of novel knowledge has accumulated on the chemical 'language' (production and release of semiochemicals, information-transferring molecules) used by ticks for inter- and intra-species communication [3, 26-28].

The response to various chemical compounds involves a sequential recognition process, forming a hierarchy of behaviours that culminate in aggregation and sexual responses [2]. In ticks, these behaviours (i.e. formation of clusters, mate-finding and courtship) are regulated mostly by pheromones that induce certain behavioural

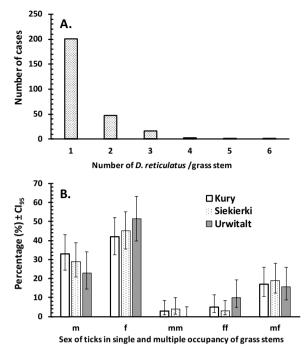


Fig. 3 a Frequency distribution of single and multiple *D. reticulatus* tick occupancy on grass stems. The percentages of grass stems with 1-, 2-, 3-, 4-, 5- and 6-tick occupancy were 74.4%, 17.4%, 5.9%, 1.1%, 0.7% and and 0.4%, respectively (see also Table 1). **b** Percentage of grass stems occupied by the various combinations of *D. reticulatus* ticks: single male (m), single female (f), multiple tick occupancy–only males (mm), multiple tick occupancy–only females (ff) and multiple tick occupancy–mixed sexes (mf). The number of records at each of the 3 collection sites for m, f, mm, ff and mf assemblages was 33, 42, 3, 5 and 17, respectively, at Kury; 29, 45, 4, 3 and 19, respectively, at Siekierki; and 16, 36, 0, 7 and 11, respectively, at Urwitałt. Cl₉₅, 95% Confidence interval

Table 1 Percentage of female, male and mixed Dermacentor reticulatus ticks occupying a single stem of grass

Combination	Male	Female	Mix	Total
Single tick per blade	28.8	45.6	0	74.4
Two-tick clusters	2.6	5.2	9.6	17.4
Three-tick clusters	0	0.37	5.56	5.9
More than three-tick clusters	0	0	2.2	2.2

responses in related organisms [2, 3, 28]. Different tickborne semiochemicals are now known to induce off-host aggregation in the environment, on-host non-sexual aggregation, on-host sexual aggregation, copulation and ejaculation [2]. Off-host aggregation has been attributed to arrestment (=assembly) pheromones; on-host nonsexual aggregation has been attributed to attraction– aggregation–attachment (AAA) pheromones described in *Amblyomma* spp.; on-host sexual aggregation,

Table 2 Minimum sufficient statistical model for the five combinations of tick occupancy on grass stems

Combination of tick occupancy ^a	X ²	df	Р
mm × ff	25.1	1	< 0.001
mm × mf	39.3	1	< 0.001
m × mm	46.0	1	< 0.001
f × mm	52.1	1	< 0.001
$ff \times mf$	66.2	1	< 0.001
m × ff	79.8	1	< 0.001
f × ff	92.5	1	< 0.001
m × f	266.1	1	< 0.001
m × mf	163.1	1	< 0.001
f × mf	198.1	1	< 0.001
Site	6.96	2	0.031

For goodness of fit of the final model to the data: $\chi^2_{78} = 12.81$, P>0.99

^a f Single female, ff multiple tick occupancy–only females, m single male, mf multiple tick occupancy–mixed sexes, mm multiple tick occupancy–only males

copulation and ejaculation have been attributed to different kinds of sex pheromones [2, 3].

The phenomenon of multi-sex aggregation on grass stems observed in the current study can be a consequence of combined arrestment behaviour (ticks clustering in the environment) and sexual aggregation (mostly mixed-sex aggregation). Arrestment and assembly pheromones are prevalent among tick species, appearing in both hard (Ixodidae) and soft (Argasidae) ticks. The initiation of arrestment behaviour is primarily facilitated through contact with excretions from other ticks [2, 3], and although widespread among tick species, arrestment pheromones have not been reported in all tick species. For example, and in contrast to our finding, Taylor et al. [29] found no evidence of similar behaviour (off-host aggregation/assembly) in ticks of the genus Dermacentor that occur in the Nearctic region (D. variabilis and D. andersoni).

Tick clustering behaviour seems to follow a twostep process: first, an attraction to a volatile source, and second, arrestment triggered by various purines. Despite purines having a very low vapor pressure and not being effective attractants, they do play a role in the second step of the clustering process [3]. Ammonia and perhaps other volatiles emanating from tick faeces gradually attract free-living, unfed adults and even nymphs to the point source. Contact with the purines (especially guanine and xanthine) triggers the arrestment response and causes ticks to cease activity, forming a cluster [3]. Formation of tick clusters in the environment may actually positively affect many aspects of tick life; for example clusters can enhance mating and host-finding success [3, 26]. In soft ticks, clustering behaviour is thought to confer survival advantages, as individuals within the cluster accumulate in locations that are conducive to avoiding adverse environmental conditions, such as desiccation. Additionally, these clustered sites are more likely to be encountered by potential hosts, enhancing the ticks' chances of finding suitable hosts for feeding [3].

In prostriate ticks, such as I. ricinus, clusters of hostseeking ticks are often found on vegetation, which is believed to favour contact with passing hosts [3]. Clustering of I. ricinus and Ixodes scapularis on vegetation facilitates contact between the sexes. In a pioneering study, Graf [8] reported that up to 70% of *I. ricinus* females collected from vegetation had already mated, indicating that prostriate ticks can mate preprandially on the ground or on vegetation, in contrast to metastriate ticks which invariably mate only while attached to hosts. In the case of Ixodes males of nidicolous species, mating can only take place before attachment to hosts, hence only preprandially, since the males of these species never seek hosts. Other Ixodes species, such as those of the I. ricinus complex can mate once again on the surface of their hosts [2].

Perhaps the most interesting feature of this study is the repeatability of our observations of an almost identical pattern of aggregation (cluster structure) across our three study sites, which were not contiguous. Indeed, the sites are isolated from one another by distances varying from 50 to 200 km, and they differ in terms of vegetation cover (described in detail in [20, 30]). Despite this, the distribution of questing adult ticks on grass stems was very similar in each of our three sites, which is supportive of our research hypothesis. It would be interesting to conduct similar studies in other regions endemic for *D. reticulatus* (as well as on other tick species), including also the monitoring of temperature and humidity, to assess the generality of this phenomenon.

Conclusions

Mixed-sex clusters of *D. reticulatus* ticks on grass stems were significantly more common than single-sex clusters, and given that this tick species mates only on newly infested hosts, such a strategy would inevitably result in the simultaneous transfer of both sexes from grass stem to host following contact of a suitable host with the supporting grass stem. The widespread occurrence of this expansive tick species and the repeatability of our observations indicate that mix-sex clusters may enhance the efficiency of mate finding and hence mating, and thereby reflect the efficient breeding strategy of *D. reticulatus* ticks.

Acknowledgements

We would like to thank Marek Wozniak from the Faculty of Biology UW for his invaluable help in picture arrangement.

Author contributions

The manuscript was written by AB and JMB. AB, DW, WR and WM performed the tick observations. JMB performed the statistical analysis. All authors read and approved the manuscript.

Funding

Not applicable.

Availability of data and materials

All relevant data are included in the article.

Declarations

Not applicable.

Ethics approval and consent to participate.

Consent for publication

Not applicable.

Competing interests

Anna Bajer is a Subject Editor for Parasites & Vectors.

Received: 4 November 2023 Accepted: 10 January 2024 Published online: 09 February 2024

References

- Oliver JH. Tick reproduction: sperm development and cytogenetics. In: Obencha FA, Galun R, editors. Physiology of ticks. Current themes in tropical science, vol 8. New York/Amsterdam: Elsevier; 1982. p. 245–75.
- Kiszewski AE, Matuschka FR, Spielman A. Mating strategies and spermiogenesis in ixodid ticks. Ann Rev Entomol. 2001;46:167–82.
- Sonenshine DE. Pheromones and other semiochemicals of ticks and their use in tick control. Parasitology. 2004;129:405–25.
- Sonenshine D, Roe R. Ticks, people, and animals. In: Sonenshine DE, Roe RM, editors. Biology of ticks. Oxford: Oxford University Press; 2013.
- Vargová B, Pipová N, Baňas M, Majláth I, Tryjanowski P, Jankowiak Ł, et al. Behavioral repertoire on a vertical rod- an ethogram in *Dermacentor reticulatus* ticks. Life. 2022;12:2086.
- Pipová N, Peňazziová K, Baňas M, Majláth I, Majláthová V. The behavior of *Rickettsia*-positive *Dermacentor reticulatus* ticks under laboratory conditions. Life. 2023;13:612.
- Buczek A, Zając Z, Woźniak A, Kulina D, Bartosik K. Locomotor activity of adult *Dermacentor reticulatus* ticks (Ixodida: Ixodidae) in natural conditions. Ann Agric Environ Med. 2017;24:271–5.
- Graf JF. Ecology and ethology of *lxodes ricinus* L. in Switzerland (lxodoidea: lxodidae). copulation, nutrition and oviposition. Acarologia. 1974;16:636–42.
- Mierzejewska EJ, Pawełczyk A, Radkowski M, Welc-Falęciak R, Bajer A. Pathogens vectored by the tick, *Dermacentor reticulatus*, in endemic regions and zones of expansion in Poland. Parasit Vectors. 2015;8:490.
- Dwużnik-Szarek D, Mierzejewska EJ, Kiewra D, Czułowska A, Robak A, Bajer A. Update on prevalence of *Babesia canis* and *Rickettsia* spp. in adult and juvenile *Dermacentor reticulatus* ticks in the area of Poland (2016–2018). Sci Rep. 2022;12:5755.
- Ličková M, Havlíková SF, Sláviková M, Slovák M, Drexler JF, Klempa B. Dermacentor reticulatus is a vector of tick-borne encephalitis virus. Ticks Tick Borne Dis. 2020;11:101414.
- Zając Z, Obregon D, Foucault-Simonin A, Wu-Chuang A, Moutailler S, Galon C, et al. Disparate dynamics of pathogen prevalence in *lxodes ricinus* and *Dermacentor reticulatus* ticks occurring sympatrically in diverse habitats. Sci Rep. 2023;13:10645.
- Földvári G, Široký P, Szekeres S, Majoros G, Sprong H. Dermacentor reticulatus: a vector on the rise. Parasit Vectors. 2016;9:314.
- Rubel F, Brugger K, Pfeffer M, Chitimia-Dobler L, Didyk YM, Leverenz S, et al. Geographical distribution of *Dermacentor marginatus* and *Dermacentor reticulatus* in Europe. Ticks Tick Borne Dis. 2016;7:224–33.

- Bilbija B, Spitzweg C, Papoušek I, Fritz U, Földvári G, Mullett M, et al. Dermacentor reticulatus - a tick on its way from glacial refugia to a panmictic Eurasian population. Int J Parasitol. 2023;53:91–101.
- 16. Brugger K, Rubel F. Tick maps on the virtual globe: First results using the example of *Dermacentor reticulatus*. Ticks Tick Borne Dis. 2023;14:102102.
- Dwużnik-Szarek D, Mierzejewska EJ, Rodo A, Goździk K, Behnke-Borowczyk J, Kiewra D, et al. Monitoring the expansion of *Dermacentor reticulatus* and occurrence of canine babesiosis in Poland in 2016–2018. Parasit Vectors. 2021;14:267.
- Drehmann M, Springer A, Lindau A, Fachet K, Mai S, Thoma D, et al. The spatial distribution of *Dermacentor* ticks (lxodidae) in Germany—Evidence of a continuing spread of *Dermacentor reticulatus*. Front Vet Sci. 2020;7:578220.
- Daněk O, Hrazdilová K, Kozderková D, Jirků D, Modrý D. The distribution of Dermacentor reticulatus in the Czech Republic re-assessed: citizen science approach to understanding the current distribution of the Babesia canis vector. Parasit Vectors. 2022;15:132.
- Mierzejewska EJ, Welc-Faleciak R, Karbowiak G, Kowalec M, Behnke JM, Bajer A. Dominance of *Dermacentor reticulatus* over *lxodes ricinus* (lxodidae) on livestock, companion animals and wild ruminants in eastern and central Poland. Exp Appl Acarol. 2015;66:83–101.
- Zając Z. Estimated population size of *Dermacentor reticulatus* (Fabricius, 1794) ticks in an endemic area of the species in eastern Poland. Ann Parasitol. 2020;66:593–7.
- 22. Zając Z, Woźniak A, Kulisz J. Density of *Dermacentor reticulatus* ticks in eastern Poland. Int J Environ Res Public Health. 2020;17:2814.
- Oliver JH, Brinton LP. Cytogenetics of ticks (Acari: Ixodoidea). 7. Spermatogenesis in the Pacific Coast tick, *Dermacentor occidentalis* Marx (Ixodidae). J Parasitol. 1972;58:365–79.
- 24. Rohlf FJ, Sokal RR. Statistical tables. New York: Macmillan; 1995.
- Berger RS. 2,6-Dichlorophenol, sex pheromone of the lone star tick. Science. 1972;177:704–5.
- Allan SA. Tick pheromones. In: Ignell R, Lazzari CR, Lorenzo MG, Hill SR, editors. Sensory ecology of disease vectors. Wageningen: Wageningen Academic Publishers; 2022. p. 419–47.
- Sonenshine DE. Tick pheromones and their use in tick control. Ann Rev Entomol. 2006;51:557–80.
- Carr A, Sonenshine DE, Strider JB Jr, Roe M. Evidence of female sex pheromones and characterization of the cuticular lipids of unfed, adult male versus female blacklegged ticks *lxodes scapularis*. Exp Appl Acarol. 2016;68:519–38.
- Taylor D, Phillips JS, Allan SA, Sonenshine DE. Absence of assembly pheromones in the hard ticks *Dermacentor variabilis* and *Dermacentor andersoni* (Acari: Ixodidae). J Med Entomol. 1987;24:628–32.
- Bajer A, Rodo A, Alsarraf M, Dwużnik D, Behnke JM, Mierzejewska EJ. Abundance of the tick *Dermacentor reticulatus* in an ecosystem of abandoned meadows: Experimental intervention and the critical importance of mowing. Vet Parasitol. 2017;246:70–5.

Publisher's Note

Springer Nature remains neutral with regard to jurisdictional claims in published maps and institutional affiliations.